

## MS Series WRAS Approved

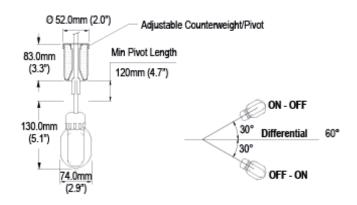
The MS series of cable end float switches are designed for controlling levels in large tanks, cisterns or reservoirs and can be directly installed on submersible pumps.

The casing is manufactured in blow moulded Polyethylene (PEHD), with 5m cable with protective earth conductor as standard. The switching element is a microswitch, with UL, VDE and CENELEC approvals, activated by a moving stainless steel ball and having an electrical life of 200,000 operations. Non hygroscopic closed cell expanded polyurethane is injected around the switch housing within the outer casing, hermetically sealing the unit.

These switches are capable of working down to 100 metres depth in water.

Technical Specifications						
Cynergy3 Part	MS10AW	MS10BW	MS10CW	MS20AW	MS20BW	MS20CW
Contact Form	N/0	N/C	C/0	N/0	N/C	C/0
Switching Current Max. Resistive	10A	10A	10A	10A	10A	10A
Switching Current Max. Inductive A	C 4 A	4A	4A	8A	8A	8A
]	C 1 A	1A	1A	2A	2A	2A
Power Rating AC	/A 750	750	750	1500	1500	1500
Max DC	W 24	24	24	48	48	48
Switching Voltage AC	V	250				
Max DC	V	24				
Cable Material		WRAS approved				
Cable length		5m with protective earth wire included				
Body Material		High Density Polyethylene				
Temp Range	C 0.	0 / +45 (WRAS approved for use up to +23°C)				
C	F	+ 32 / +113				
Max. working pressure ba	ır	10				

## **MFCHANICAL**





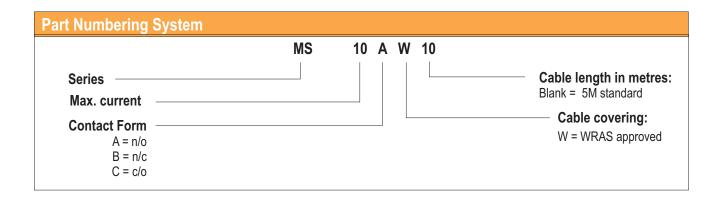
- Direct power switching
- Cable mounting
- WRAS Approved
- 100 metre depth Capability

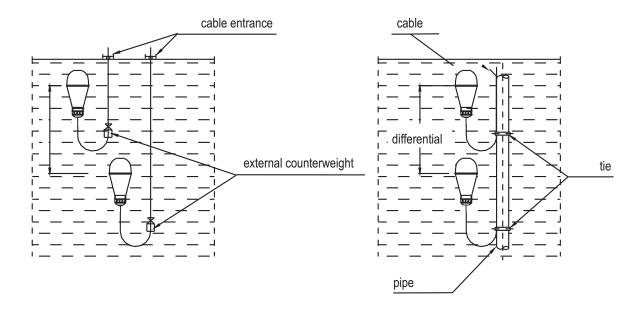
Cynergy3 Components Ltd 7 Cobham Road Ferndown Industrial Estate Wimborne Dorset BH21 7PE, UK

Tel: +44 (0) 1202 897969 sales@cynergy3.com



## MS Series WRAS APPROVED





## **Wiring Detail**

<b>Contact Form</b>	Contact Type	Wires	
Α	Normally open	Brown/Black	
В	Normally closed	Brown/Blue	
	Changaayar	Brown/Black	Normally Open
C	Changeover	Brown/Blue	Normally Closed

Note. "Normally" means "No Liquid Present"