

**PHOTOELECTRIC SENSORS** 







""	ustration	i may dirie
(		
		B°
(II)	PinF	pint by SICK
SIR	IC®	R

### Ordering information

Туре	Part no.
WTB4S-3P2132V	1046397

Other models and accessories → www.sick.com/W4S-3\_Inox

#### Detailed technical data

#### **Features**

Sensor/ detection principle	Photoelectric proximity sensor, Background suppression
Dimensions (W x H x D)	15.25 mm x 44.9 mm x 22.2 mm
Housing design	Washdown
Housing design (light emission)	Rectangular
Sensing range max.	4 mm 120 mm <sup>1)</sup>
Sensing range	10 mm 120 mm <sup>1)</sup>
Type of light	Visible red light
Light source	PinPoint LED <sup>2)</sup>
Light spot size (distance)	Ø 2.5 mm (50 mm)
Wave length	650 nm
Adjustment	Single teach-in button
Special applications	Hygienic and washdown zones

 $<sup>^{1)}</sup>$  Object with 90 % reflectance (referred to standard white, DIN 5033).

 $<sup>^{2)}</sup>$  Average service life: 100,000 h at TU = +25 °C.

#### Mechanics/electronics

Supply voltage	10 V DC 30 V DC <sup>1)</sup>
Ripple	$< 5 V_{pp}^{2)}$
Power consumption	$\leq$ 30 mA $^{3)}$
Switching output	PNP
Switching mode	Light switching
Output current I <sub>max.</sub>	≤ 100 mA
Response time	< 0.5 ms <sup>4)</sup>
Switching frequency	1,000 Hz <sup>5)</sup>
Connection type	Connector M8, 3-pin <sup>6)</sup>
Circuit protection	A <sup>7)</sup> B <sup>8)</sup> C <sup>9)</sup>
Protection class	III
Weight	40 g
Housing material	Stainless steel, stainless steel 316L
Enclosure rating	IP66, IP67, IP68, IP69K <sup>10)</sup>
Ambient operating temperature	-30 °C +70 °C <sup>11)</sup> -30 °C +60 °C
Ambient storage temperature	-30 °C +75 °C
UL File No.	NRKH.E181493 & NRKH7.E181493

 $<sup>^{1)}</sup>$  Limit values, reverse-polarity protected, operation in short-circuit protected network: max. 8 A.

#### Classifications

ECI@ss 5.0	27270904
ECI@ss 5.1.4	27270904
ECI@ss 6.0	27270904
ECI@ss 6.2	27270904
ECI@ss 7.0	27270904
ECI@ss 8.0	27270904
ECI@ss 8.1	27270904
ECI@ss 9.0	27270904
ETIM 5.0	EC002719
ETIM 6.0	EC002719
UNSPSC 16.0901	39121528

 $<sup>^{2)}</sup>$  May not exceed or fall below U $_{\rm V}$  tolerances.

<sup>&</sup>lt;sup>3)</sup> Without load.

<sup>&</sup>lt;sup>4)</sup> Signal transit time with resistive load.

<sup>5)</sup> With light/dark ratio 1:1.

<sup>6)</sup> Max. tightening torque: 0.6 Nm.

 $<sup>^{7)}</sup>$  A = V<sub>S</sub> connections reverse-polarity protected.

<sup>8)</sup> B = inputs and output reverse-polarity protected.

 $<sup>^{9)}</sup>$  C = interference suppression.

 $<sup>^{10)}</sup>$  Only in case of correctly mounted IP69K connecting cable.

 $<sup>^{11)}</sup>$  At UV  $\leq$  24 V and IA < 30 mA.

# PHOTOELECTRIC SENSORS

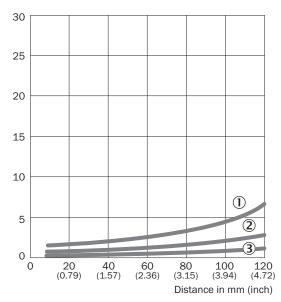
#### Connection diagram

Cd-045



#### Characteristic curve

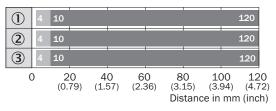
WTB4S-3, 120 mm



- 3 Sensing range on white, 90% remission

### Sensing range diagram

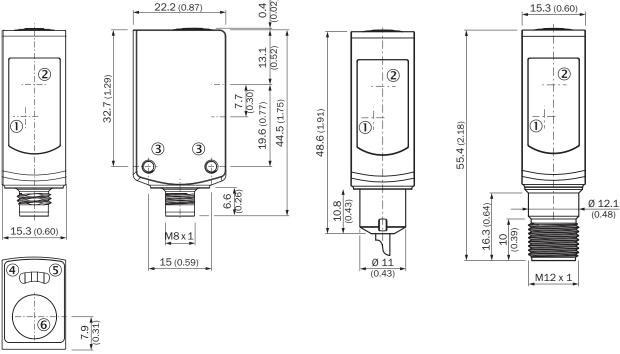
WTB4S-3, 120 mm



- Sensing range
- Sensing range max.
- ① Sensing range on black, 6% remission
- $\ \ \, \mbox{\Large @}$  Sensing range on gray, 18 % remission
- 3 Sensing range on white, 90% remission

#### Dimensional drawing (Dimensions in mm (inch))

WTB4S-3V, WTF4S-3V, Single teach-in button



- ① Center of optical axis, receiver
- ② Center of optical axis, sender
- ③ Threaded mounting hole M3
- 4 LED indicator yellow: Status of received light beam
- (5) LED indicator green: Supply voltage active
- Teach-in button

#### Recommended accessories

Other models and accessories → www.sick.com/W4S-3\_Inox

	Brief description	Туре	Part no.
Universal bar	clamp systems		
0	Plate NO2N for universal clamp bracket, Stainless steel 1.4571 (sheet), Stainless steel 1.4408 (clamp), Universal clamp (5322626), mounting hardware	BEF-KHS-N02N	2051618
Plug connecto	rs and cables		
6	Head A: female connector, M8, 4-pin, straight Head B: Flying leads Cable: PP, unshielded, 2 m This product is generally resistant to chemical cleaning agents (see ECOLAB) and other chemical compounds such as H2O2 and CH2O2. Before permanent installation is carried out, the material's resistance to the cleaning agent being used must be checked., Resistant against lactic acid & hydrogen peroxide (H2O2)	DOL-0804-G02MRN	6058510

## PHOTOELECTRIC SENSORS

	Brief description	Туре	Part no.
	Head A: female connector, M8, 4-pin, straight Head B: Flying leads Cable: PP, unshielded, 5 m This product is generally resistant to chemical cleaning agents (see ECOLAB) and other chemical compounds such as H2O2 and CH2O2. Before permanent installation is carried out, the material's resistance to the cleaning agent being used must be checked., Resistant against lactic acid & hydrogen peroxide (H2O2)	DOL-0804-G05MRN	6058511
	Head A: female connector, M8, 4-pin, angled Head B: Flying leads Cable: PP, unshielded, 2 m This product is generally resistant to chemical cleaning agents (see ECOLAB) and other chemical compounds such as H2O2 and CH2O2. Before permanent installation is car- ried out, the material's resistance to the cleaning agent being used must be checked., Resistant against lactic acid & hydrogen peroxide (H2O2)	DOL-0804-W02MRN	6058514
	Head A: female connector, M8, 4-pin, angled Head B: Flying leads Cable: PP, unshielded, 5 m This product is generally resistant to chemical cleaning agents (see ECOLAB) and other chemical compounds such as H2O2 and CH2O2. Before permanent installation is car- ried out, the material's resistance to the cleaning agent being used must be checked., Resistant against lactic acid & hydrogen peroxide (H2O2)	DOL-0804-W05MRN	6058515
	Head A: female connector, M8, 3-pin, straight Head B: - Cable: unshielded	DOS-0803-G	7902077
	Head A: male connector, M8, 3-pin, straight Head B: - Cable: unshielded	STE-0803-G	6037322

### SICK AT A GLANCE

SICK is one of the leading manufacturers of intelligent sensors and sensor solutions for industrial applications. A unique range of products and services creates the perfect basis for controlling processes securely and efficiently, protecting individuals from accidents and preventing damage to the environment.

We have extensive experience in a wide range of industries and understand their processes and requirements. With intelligent sensors, we can deliver exactly what our customers need. In application centers in Europe, Asia and North America, system solutions are tested and optimized in accordance with customer specifications. All this makes us a reliable supplier and development partner.

Comprehensive services complete our offering: SICK LifeTime Services provide support throughout the machine life cycle and ensure safety and productivity.

For us, that is "Sensor Intelligence."

# **WORLDWIDE PRESENCE:**

Contacts and other locations -www.sick.com

