LED/Buzzer Combination






• Continuous tone can be additionally activated

• Simple connection by means of connector plug

to 50,000 hrs



50 mm x 22 mm (Protrusion from panel) Dimensions (Ø x Height):

Housing: PC/ABS-Blend Lens: PC, transparent

Connection: Connector plug with screw terminal max. 1.5 mm²

Tone type: Continuous Tone frequency: C. 2.8 kHz 100 % Duty cycle:

Fixing: Installation mounting for Ø 22.5 mm (M22 x 1.5 mm)

with anti-twist device

Nut and seal included in assembly.





TECHNICAL DIAGRAMS:

see page 297













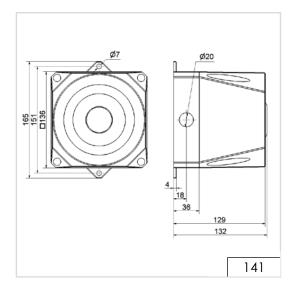


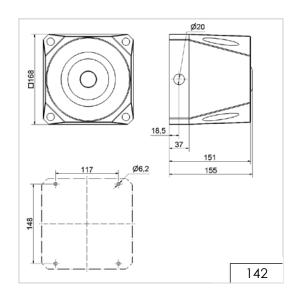


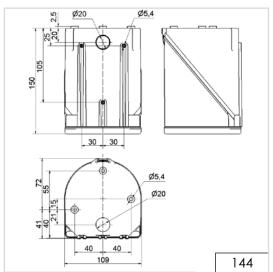


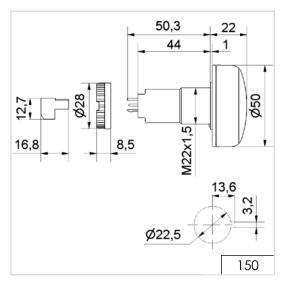


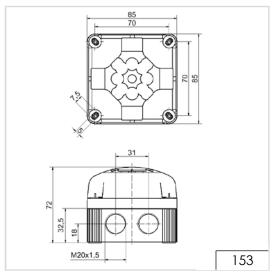


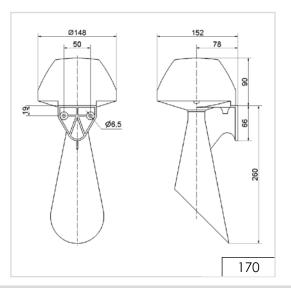












ADDITIONAL INFORMATION:

You are welcome to request the technical diagrams in digital form. The relevant 3D models, instruction leaflets and connection diagrams can be obtained from us or downloaded from our homepage at any time.