SIEMENS

Product data sheet

SIRIUS POSITION SWITCH METAL ENCLOSURE TO EN50047, 31MM DEVICE CONNECTION 1X(M20X1.5); 1NO/1NC SNAP-ACTION CONTACTS (REPLACEABLE), ROUNDED PLUNGER,FORM B, WITH TEFLON PLUNGER

Manufacturer article number			
 of the basic unit included in the scope of supply 		<u>3SE5212-0CC05</u>	
General technical details:			
Product designation		standard position switch	
Insulation voltage			
rated value	V	400	
Degree of pollution		class 3	
Thermal current	А	6	
Operating current			
• at AC-15			
• at 24 V / rated value	А	6	
• at 125 V / rated value	А	8	
• at 230 V / rated value	А	6	
• at 400 V / rated value	А	4	
• at DC-13			
• at 24 V / rated value	А	6	
• at 125 V / rated value	А	0.55	
• at 230 V / rated value	А	0.27	
• at 400 V / rated value	А	0.1	
Continuous current			

of the slow DIAZED fuse link	А	6
of the quick DIAZED fuse link	А	10
of the C characteristic circuit breaker	А	2
Mechanical operating cycles as operating time	-	
• typical		15,000,000
Electrical operating cycles as operating time	-	
 with contactor 3RH11, 3RT1016, 3RT1017, 3RT1024, 3RT1025, 3RT1026 / typical 		10,000,000
• at AC-15 / at 230 V / typical		100,000
Electrical operating cycles in one hour		
• with contactor 3RH11, 3RT1016, 3RT1017, 3RT1024, 3RT1025, 3RT1026		6,000
Repeat accuracy	mm	0.1
Design of the contact element		snap-action contacts
Number of NC contacts		
for auxiliary contact		1
Design of the switching function		positive opening
Number of NO contacts		
for auxiliary contact		1
Resistance against vibration		0.35 mm / 5g
Resistance against shock		30g / 11 ms
Ambient temperature	-	
during the operating phase	°C	-25 85
during storage	°C	-40 90
Product specification	-	
• for dimensions		EN 50047
Width of the sensor	mm	31
Material	-	
of the housing		metal
Material / of the housing / of the switch head	-	plastic
Design of the operating mechanism	-	teflon plunger
Actuating speed	mm/s / m/s	0.1 1.5
Minimum actuating force / in activation direction	Ν	20
Protection class IP	-	IP66/IP67
Built in orientation	-	any
Design of the cable entry (gland)		1x (M20 x 1.5)
Design of the electrical connection		screw-type terminals
Item designation	-	
 according to DIN 40719 extendable after IEC 204-2 		S
according to DIN EN 61346-2		В

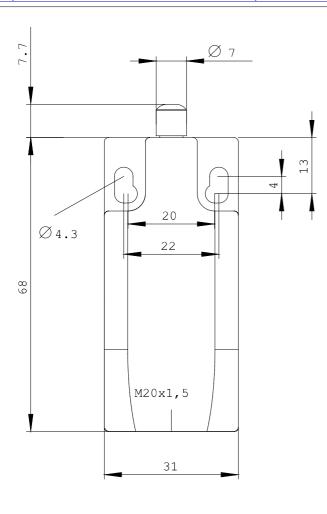
Information- and Downloadcenter (Catalogs, Brochures,...)

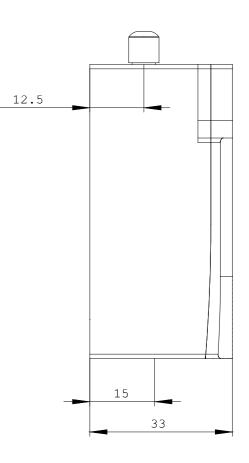
http://www.siemens.com/industrial-controls/catalogs

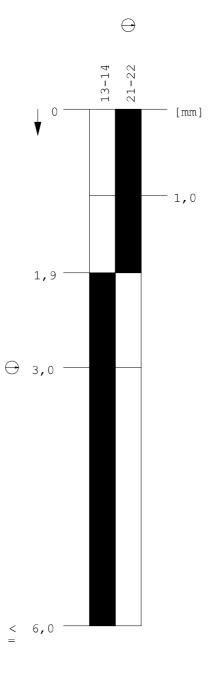
Global Industry Mall (Online ordering system) http://www.siemens.com/industrial-controls/mall

Service&Support (Manuals, Certificates, Characteristics, FAQs,...) http://support.automation.siemens.com/WW/view/en/3SE5212-0CC05/all

Image database (product images, 2D dimension drawings, 3D models, device circuit diagrams, ...) http://www.automation.siemens.com/bilddb/cax_en.aspx?mlfb=3SE5212-0CC05







last change:

Aug 16, 2010